



# Guide to Selecting an Effective **Vapor Barrier**

## What is a Vapor Barrier

The proper water vapor retarder/barrier, when correctly installed, will provide an effective and economical method of limiting water vapor from traveling upward through a concrete slabon-grade or below the exterior grade. Without the proper water vapor retarder/barrier, many problems can occur.

Excessive moisture will adversely affect moisture-impermeable floor finishes causing breakdown of adhesion, warping or peeling, rotting of carpet, buckling and decay of wood floors, offensive odors and fungi growth. Before using vapor barriers for flooring projects we recommend you check your flooring manufacturer's warranty requirements.

To avoid these and other problems, it is extremely important to do your homework when choosing an effective vapor retarder/barrier. We have developed this guide to provide information which will help you choose the best vapor retarder/barrier, at the best value.







# IMPORTANT FACTS ABOUT VAPOR BARRIERS

## ► FACT 1

No two water vapor retarders/barriers are created equal. The vapor retarder/barrier you select should be manufactured from high-grade raw materials that are consistent in quality, unlike common construction grades of 4, 6 or 10 mil polyethylene. Construction grade films (known as C&A or visqueen) are typically produced with very low grades of polyethylene resin and a very high percentage of "post consumer" recycled materials. The numerous heat cycles in the reprocessing of recycled materials, combined with the varied types of resin used, cause inconsistencies in physical strength and permeability. While this commodity film serves a purpose in temporary construction and agricultural applications, it is not designed to provide ongoing protection against unwanted moisture. Film characteristics such as low strength and poor resistance to decay should be of major concern.

## ► FACT 2

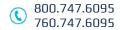
A long-term vapor retarder/barrier must maintain life long integrity by resisting decay, attack by moisture, organisms in the soil and chemicals. As mentioned above, beware of vapor retarders/barriers manufactured with "post consumer" recycled resins (C&A Poly or Visqueen) which can degrade from chemicals in the soil. Paper laminates can degrade from moisture attack.

## ► FACT 3

Moisture problems associated with a vapor retarder/barrier installed under the concrete slab-on-grade are often traced to punctured or torn water vapor retarders/barriers. Damage due to construction traffic during installation, can be detrimental to the performance of the vapor retarder/barrier. Physical characteristics such as high puncture resistance and tensile strength, along with low-moisture vapor permeability, are vital attributes of a vapor retarder/barrier. These physical characteristics are well quantified in ASTM E-1745-11 and are outlined in this guide.

## ► FACT 4

When specifying a water vapor retarder/barrier, designed for use in under concrete slab applications, insist the supplier meets the most stringent ASTM standard applying to vapor retarders, ASTM E-1745-11 for "Water Vapor Retarders Used in Contact with Soil or Granular Fill Under Concrete Slabs". It assures minimum values are met regarding tensile strength and puncture resistance, along with the maximum allowable water vapor permeance. ASTM E-1745-11 separates these properties into three performance classes: Class A, B & C. (See chart on following page.)









# SELECTING AN EFFECTIVE **VAPOR BARRIER**

**BEFORE YOU BUY OR SPECIFY A WATER VAPOR BARRIER,** separate what's "nice" to know, from what must be known to make your decision. Selecting a vapor barrier includes two key steps:

#### **SELECTING A WATER VAPOR BARRIER BEST SUITED FOR YOUR APPLICATION:**

### ► STEP 1

(Note: Sites containing a potential risk for gas migration through the slab-on-grade or Brownfield sites; please contact Americover for further information on our underslab gas barriers .)

A vertical wall vapor retarder/barrier may demand a more puncture resistant barrier because of design conditions such as the type of backfill material and the backfill method used. Another condition to consider is the type of compacted sub-grade used on a slab-on-grade or a sub-grade application. If sharp crushed rock is specified because of availability, or design, a more puncture-resistant vapor retarder/barrier will be required in addition to a 1/2" layer of fine compactable fill. Typically, river-run (washed rock) will cause less damage to the retarder/barrier. In general, more demanding conditions such as high foot traffic and stress resulting from the placement of concrete may require a Class A or B (ASTM E-1745-11) vapor retarder. Please refer to the chart qualifying each of our vapor retarders/barriers.

### ► STEP 2

## INSIST THE VAPOR BARRIER YOU'RE SPECIFYING MEETS ASTM E1745-11 PERFORMANCE REQUIREMENTS! ASK YOURSELF THESE QUESTIONS DURING THE SELECTION PROCESS::

- ▶ Has the vapor retarder/barrier been tested for resistance to deterioration from contact with soil and still maintains a 0.1 Perm or less (ASTM E 154 Section 13)? In many cases, an engineer will prefer a perm rating that is even lower then the recommended value to maximize protection from moisture transmission.
- ▶ Does the vapor retarder/barrier meet the minimum puncture strengths required of an A, B or C classification? Puncture strength is a very critical factor in determining if a vapor retarder/barrier is capable of withstanding installation stress.
- ▶ Does the manufacturer provide proper certification of independent testing, correct classification and product labeling identifying class A, B or C?
- ► Have you determined what classification you will require in order to meet your customer's performance expectations?

PRODUCT/CLASSIFICATION BASED ON ASTM E1745-11 REQUIREMENTS	WATER VAPOR PERMEANCE (E154, SECTION 7 OR F1249), MAX	TENSILE STRENGTH (E154, METHOD B), MIN	PUNCTURE RESISTANCE (D1709, METHOD B), MIN	CLASS		
				Α	В	С
Class A Requirement	0.10 perms	45.0 lb/in	2200 grams	•		
Class B Requirement	0.10 perms	30.0 lb/in	1700 grams		•	
Class C Requirement	0.10 perms	13.6 lb/in	475 grams			•
VaporBlock® 15	0.0057 perms	78.0 lb/in	3300 grams	•	•	•
VaporBlock® 10	0.0146 perms	52.0 lb/in	2600 grams	•	•	•
VaporBlock® 6	0.09 perms	32.0 lb/in	1500 grams			•



## AMERICOVER'S WATER

## **VAPOR BARRIERS**

# CONTROL MOISTURE MIGRATION IN BUILDING PROJECTS

with the proper vapor barriers

When guarding against moisture problems, why use a vapor retarder/barrier that produces watered-down results? Americover's vapor retarders/barriers are a time-proven, cost effective means of controlling moisture within the building interior, building components and materials within the structure. Constructed from high-strength polyethylene, Americover's vapor retarders/barriers are designed to help insure quality construction and energy savings in building projects.

#### AMERICOVER UNDERSLAB BARRIERS CONTROL MOISTURE & GAS MIGRATION IN:

#### **UNDER CONCRETE SLAB**

(Moisture Vapor Barrier)

Americover's vapor retarders/barriers protect your building's interior and flooring system from moisture migration through the slab. Developed to meet or exceed the most stringent "Standard for Specification for Water Vapor Retarders Used in Contact with Soil or Granular Fill Under Concrete Slabs" (ASTM E-1745-11), Americover's water vapor retarders/barriers meet or exceed Class A, B or C performance values.

#### **UNDER CONCRETE SLAB**

(Gas & Moisture Barrier)

In addition to protection from moisture migration, Americover carries gas/moisture barriers designed to resist radon, methane and a broad range of harmful VOCs from migrating through the concrete slab. These barriers are typically used in conjunction with a passive or active control system extending across the entire building including floors and crawl spaces. These barriers meet the requirements of ASTM E-1745- 11 Class A, B or C.

ALL AMERICOVER VAPOR BARRIERS
MEET OR EXCEED ASTM E175
REQUIREMENTS FOR WATER VAPOR
RETARDERS USED IN CONTACT WITH
SOIL OR GRANULAR FILL UNDER

**CONCRETE SLABS.** 

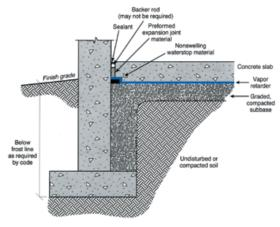
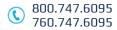


Figure 8-3. Nonreinforced concrete slab on ground.

Concrete slab on grade: optimum relationship of vapor barrier components

The original diagram on this page was reprinted with permission by the Portland Cement Association.

Reference: Kanare, Howard M., Concrete Floors and Moisture, EB119, Portland Cement Association, Skokie, Illinois, and National Ready Mixed Concrete Association, Silver Spring, Maryland, USA, 2008, 176 pages.









## AMERICOVER'S VAPOR & **GAS BARRIERS**

## **VAPORBLOCK® 6, 10, & 15**

Underslab Vapor Barrier

C Part #VB6 (6 mil blue)

**ABC** Part #VB10 (10 mil blue)

**ABC** Part #VB15 (15 mil blue/white)

VaporBlock® 6, 10 & 15 are high performance underslab vapor retarders/barriers designed to retard moisture migration through concrete slabs-on-grade. VaporBlock® is made from state-of-the-art polyethylene resins that provide superior physical and performance properties that far exceed ASTM E-1745-11 (Plastic Water Vapor Retarders Used in Contact with Soil or Granular Fill Under Concrete Slabs) Class A, B and C requirements. See chart listing requirements and results on page 3.

## VAPORBLOCK® PLUS™ 20

Underslab Moisture & Gas Barrier


**ABC** Part #VB20 (20 mil white/gold)

VaporBlock® Plus™ is a seven-layer co-extruded barrier made from state-of-the-art polyethylene and barrier resins to provide unmatched impact strength as well as superior resistance to gas and moisture transmission. VaporBlock Plus is a highly resilient underslab / vertical wall barrier designed to restrict naturally occurring gases and is more than 50 times less permeable than typical high performance polyethylene vapor retarders against methane, radon and other harmful VOCs. VaporBlock Plus can be installed as part of a passive or active control system extending across the entire building including floors, walls and crawl spaces. When installed as a passive system it is recommended to include a ventilated system with sump(s) that could be converted to an active control system with properly designed ventilation fans. VaporBlock Plus works to protect your flooring and other moisture-sensitive furnishings in the building's interior from moisture and water vapor migration, greatly reducing condensation, mold and degradation.



- ► RESISTS ATTACK BY ORGANISMS IN THE CONTACTING SOIL.
- ► GREATLY REDUCES DAMAGING MOISTURE MIGRATION THROUGH WALLS AND UNDER CONCRETE SLABS.
- ▶ RESISTS TEARING AND PUNCTURE DURING THE INSTALLATION PHASES.
- ► AVAILABLE IN CONVENIENT SIZES ALLOWING FOR FAST AND EASY INSTALLATION & MINIMIZES FIELD SEAMS.
- ► MEETS OR EXCEEDS ASTM E 1745 PERFORMANCE CLASSES.
- ► EXCELLENT "PERM RATINGS".











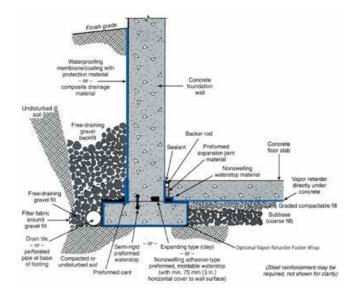


## BUILDS INSTALLATION GUIDE

Note: Please refer to ASTM E 1643 (Standard Practice for Installation of Water Vapor Retarders Used in Contact with Earth or Granular Fill Under Concrete Slabs) and the appendixes that accompany this standard to provide additional installation information. Please follow all architectural drawings/instructions and conform to all applicable local, state and federal regulations and laws pertaining to residential and commercial building construction.

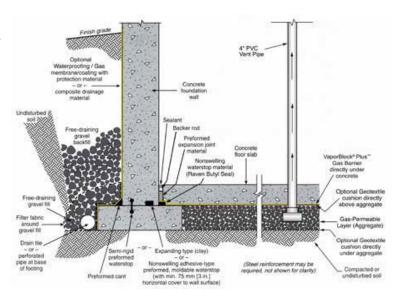
#### **UNDESLAB VAPOR BARRIER**

(Moisture Vapor Barrier)



#### **UNDESLAB GAS BARRIER**

(Moisture Vapor Barrier)



Illustrations should be used for general information only. Original diagrams on this page were reprinted with permission by the Portland Cement Association. Reference: Kanare, Howard M., Concrete Floors and Moisture, EB119, Portland Cement Association, Skokie, Illinois, and National Ready Mixed Concrete Association, Silver Spring, Maryland, USA, 2008, 176 pages.

RI00000.082521

